

### The specs...

Yarn: 50g fingering weight Gauge: 7sts = 1 inch in stockinette stitch Fit: average woman's head

### Get started...

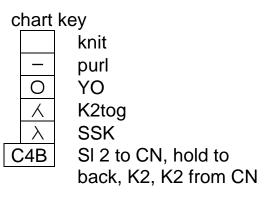
CO 120 and knit 1 round Work the main chart for 4 inches, **ending on row 2** (more if you'd like more ear coverage)

# Lace and Cables Cap

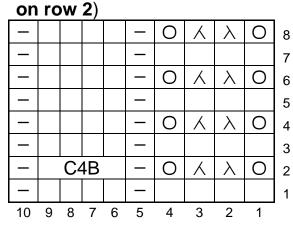
Well it's finally fall, with the barest hint of a chill in the air. Not really cold enough for a winter hat but cool enough for something. How about a lacy skull cap?

Quick and easy. Check. A stash buster, perhaps? Sweet.

This one used some leftover Knit Picks Gloss and US3s.



# Main Chart (rep. 12x ending

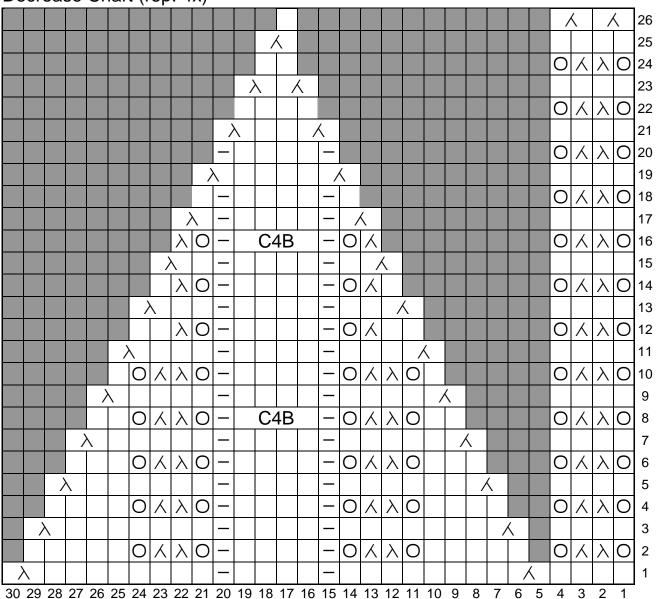




© 2007 Jennifer Hoel – for personal use only Rev. 10/12/2009 www.jenniferhoel.wordpress.com

#### Now decrease...

Follow the Decrease Chart until 12 stitches remain. K2tog around, then cut the yarn leaving enough tail to weave through the remaining 6 stitches. Pull the top closed and block.



## Decrease Chart (rep. 4x)

Piece o' cake, no?